

TITLE SLIDE

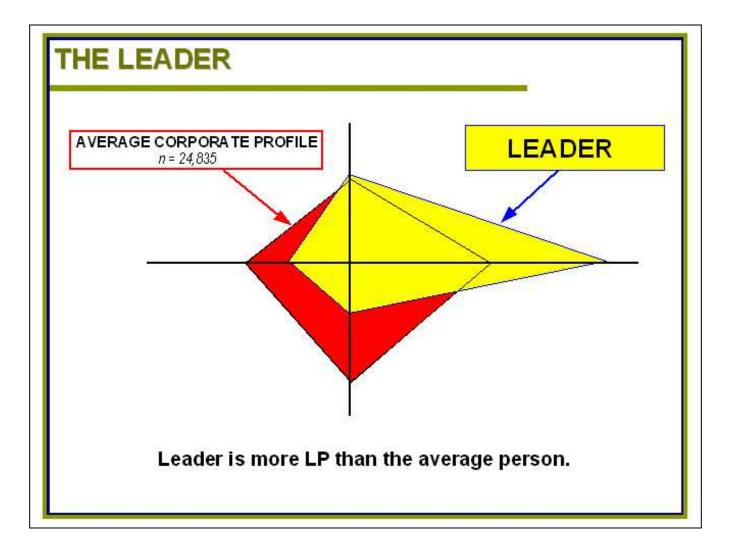
- POWERPOINT PRESENTATION
- CORPORATE LOGO USED WHERE AVAILABLE (THIS IS A SAMPLE ONLY)
- INDIVIDUALLY ANALYZED CONTENT CAN VARY



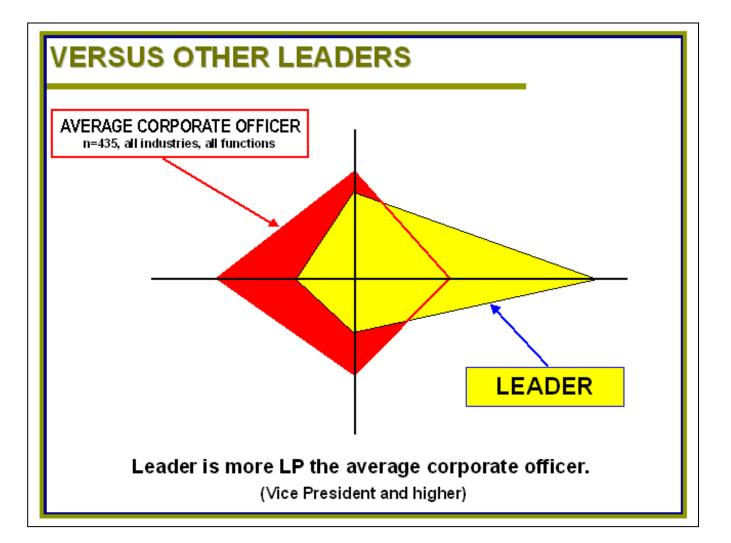
SECTION SLIDE

- PRESENTATION DIVIDED INTO SECTIONS
- SECTIONS CAN VARY

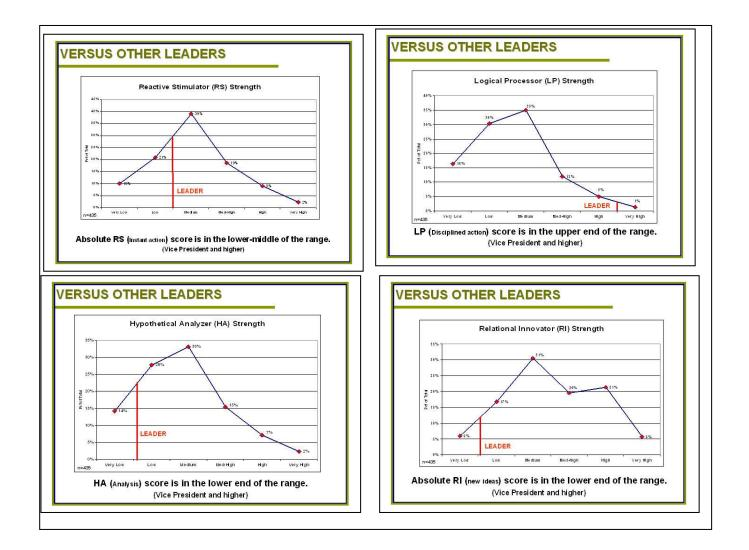
♦



- LEADER COMPARED TO AVERAGE CORPORATE PERSON
- CONTENT SLIDES DO NOT HAVE NOTES ON MEANING OR INTERPRETATION
- EXPLANATIONS CAN BE ADDED BUT REQUIRE MORE TIME, LATITUDE (i.e., longer preparation time) AND CARRY A VALUE-ADDED SURCHARGE.

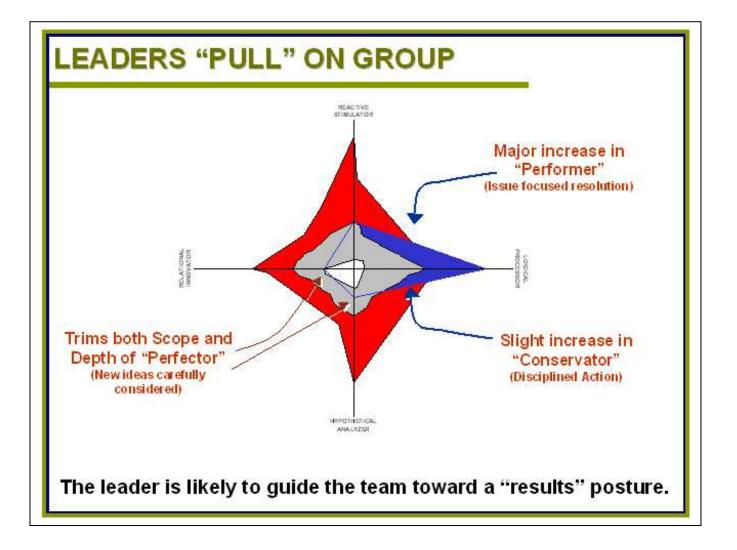


- ♦ LEADER COMPARED TO PEERS
- PEERS REFERENCED CAN VARY DEPENDING ON NATURE OF GROUP BEING ANALYZED (CAN BE ORGANIZATIONAL LEVEL, FUNCTION, INDUSTRY, ETC.)
- COMPARISONS ALSO DEPEND ON AVAILABILITY OF DATA IN THE DATABASE.

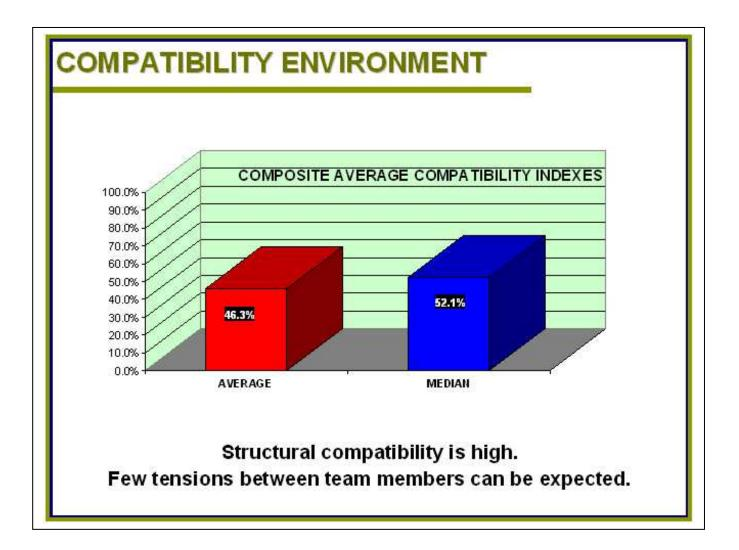


(FOUR INDIVIDUAL SLIDES)

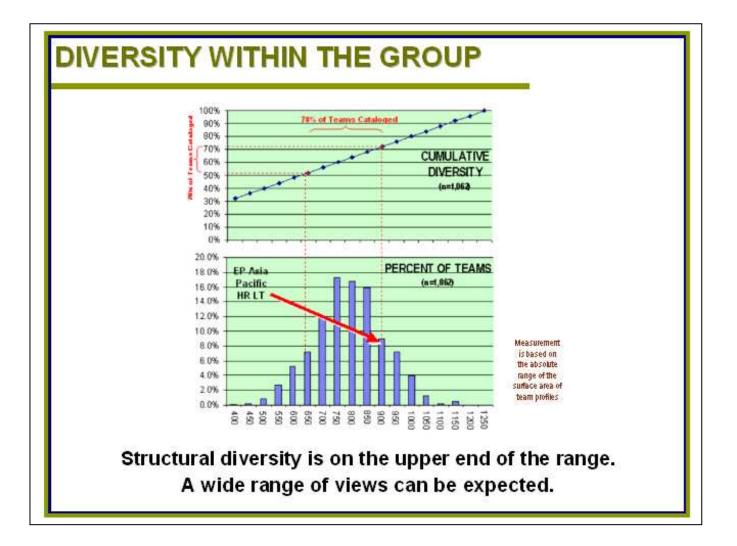
- ♦ LEADER COMPARED TO PEERS BY STYLE
- INTERPRETATION DEPENDS ON THE LEADER'S AREA (THE APPLICABILITY OF A STYLE CAN DEPEND ON AREA APPLIED)
- SPECIFIC DISTRIBUTION USED DEPENDS ON AVAILABILITY OF PEER REFERENCE IN THE DATABASE.



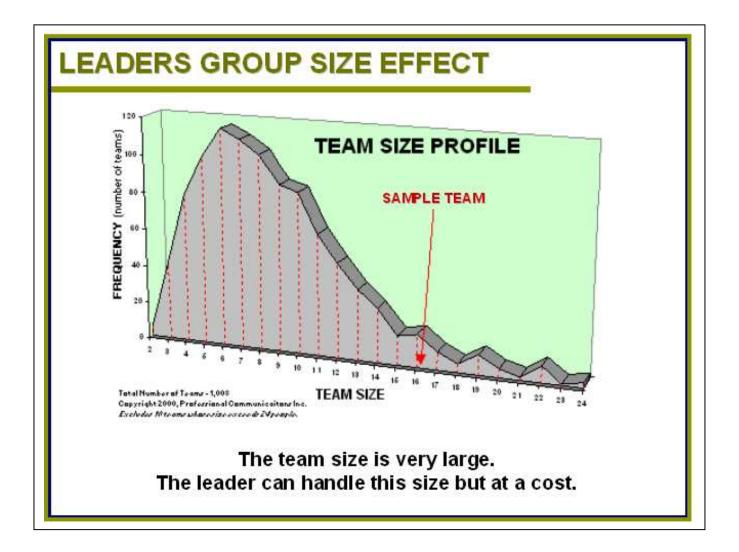
- ♦ LEADER PROFILE COMPARED TO GROUP MAJORITY
- ♦ ANNOTATIONS ADDED TO EXPLAIN PRINCIPAL EFFECTS
- OVERALL DIRECTION OF PULL IDENTIFIED IN SUMMARY LINE AT SLIDE BOTTOM



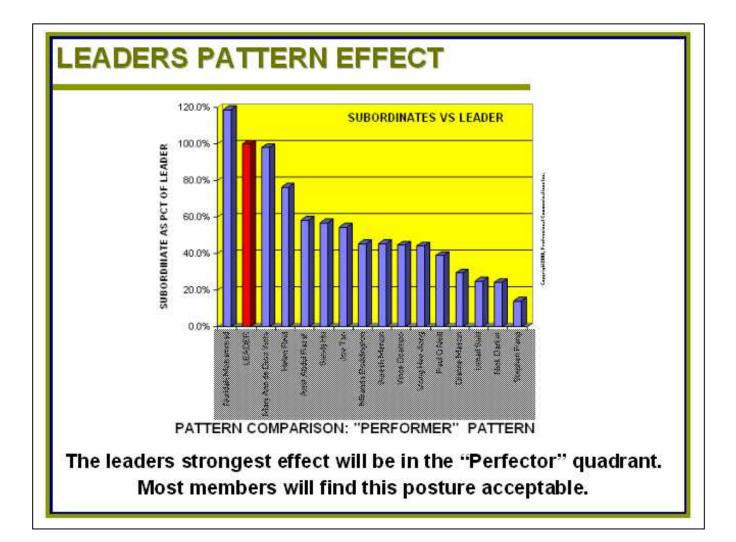
- ♦ GROUP COMPOSITE COMPATIBILITY
- ♦ SUMMARY INTERPRETATION AT SLIDE BOTTOM
- AVERAGE AND MEDIAN VALUES ARE SHOWN A MAJOR DIFFERENCE WOULD SIGNAL A SKEWED CURVE AND POTENTIAL FOR COALITION FORMATION.



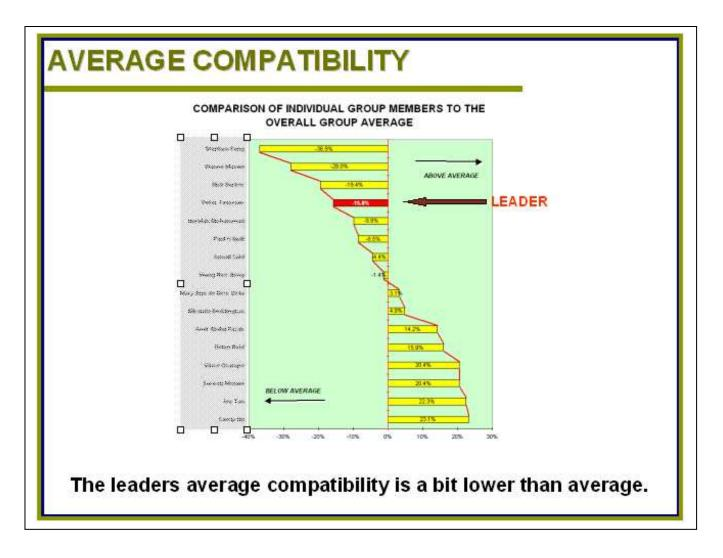
- ♦ STRUCTURAL DIVERSITY OF GROUP vs OTHER GROUPS
- INDICATION OF RANGE OF OPTIONS AND EASE OF AGREEMENT
- SUMMARY INTERPRETATION ON THE BOTTOM OF SLIDE



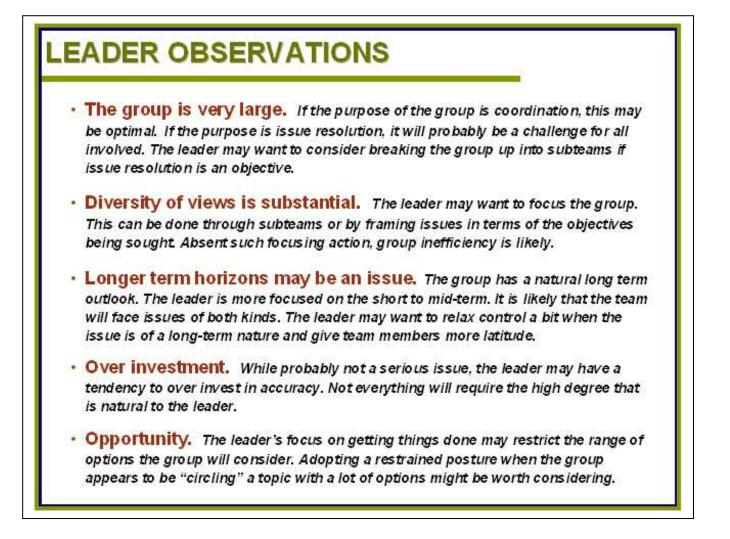
- ♦ TEAM SIZE VERSUS OTHER ACTUAL TEAMS
- ♦ IMPLICATIONS DEPEND ON "I OPT" PROFILE OF LEADER
- ♦ SUMMARY INTERPETATION ON BOTTOM OF SLIDE



- PATTERNS ARE THE LONG-RUN DECISION PREFERENCES
- DOMINANT STYLE OF LEADER COMPARED TO INDIVIDUAL TEAM MEMBERS (NAMES INTENTIONALLY OBSCURED IN SAMPLE REPORT)
- ♦ LEADER IDENTIFIED IN RED
- ♦ SUMMARY INTERPETATION ON BOTTOM OF SLIDE



- ♦ COMPATIBILITY OF EACH TEAM MEMBER VERSUS AVERAGE
- TEAM MEMBER NAMES OBSCURED INTENTIONALLY
 OBSUCRE IN SAMPLE REPORT
- ♦ SUMMARY INTERPETATION ON BOTTOM OF SLIDE



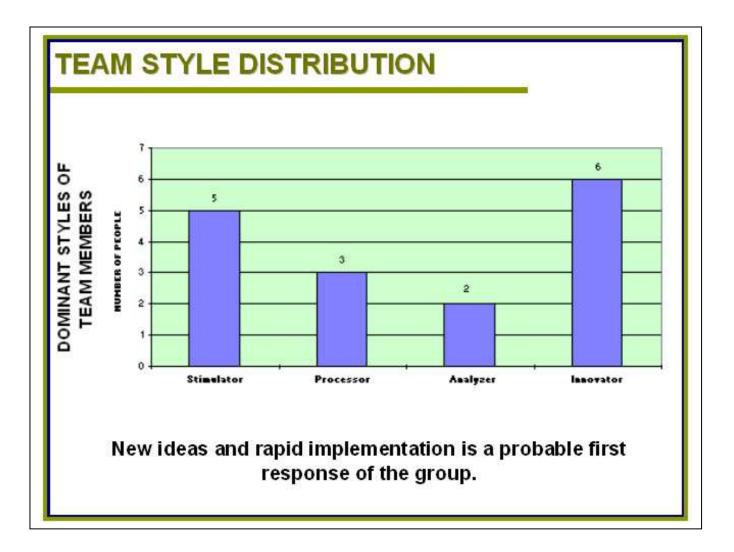
OVERALL ASSESSMENT OF LEADER EXPLOSURES AND OPPORTUNITIES WITH THIS SPECIFIC GROUP

- ENTIRELY ANALYTICAL. NO CONTACT WITH LEADER OR CONSULTANT/FACILITATOR REQUIRED
- ♦ FOCUSED ON MAJOR ITEMS. NOT A COMPLETE LISTING

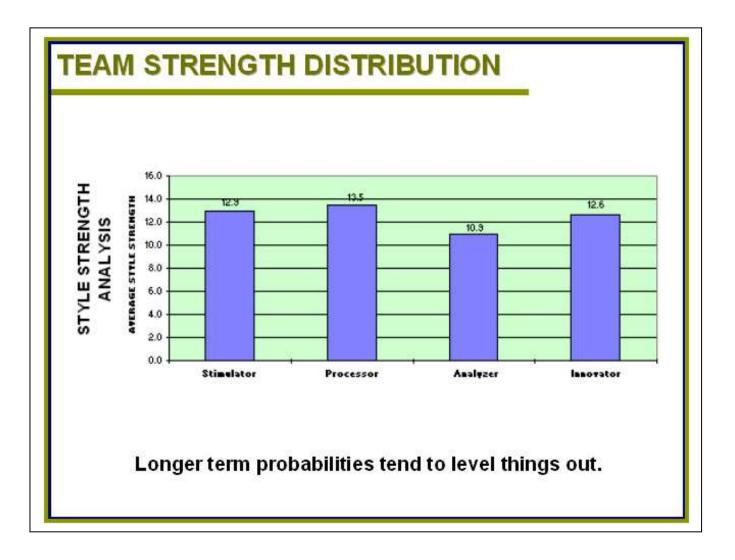


SECTION SLIDE

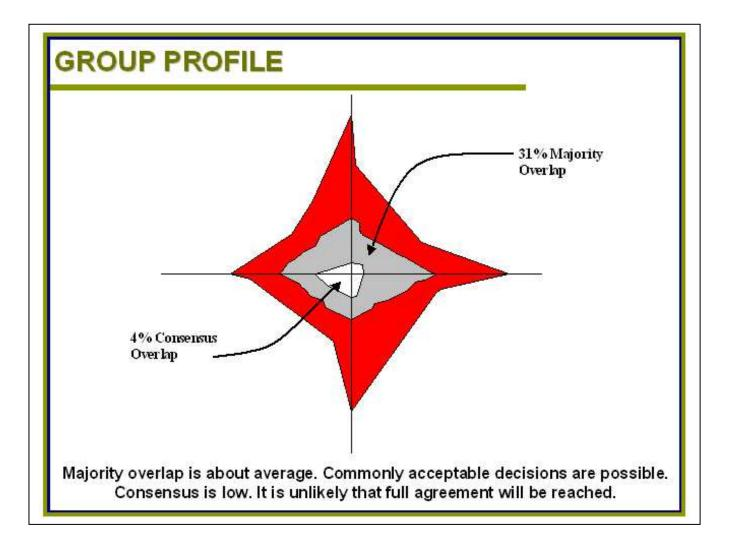
• GROUP EFFECTS INDEPENDENT OF LEADER INTERVENTIONS



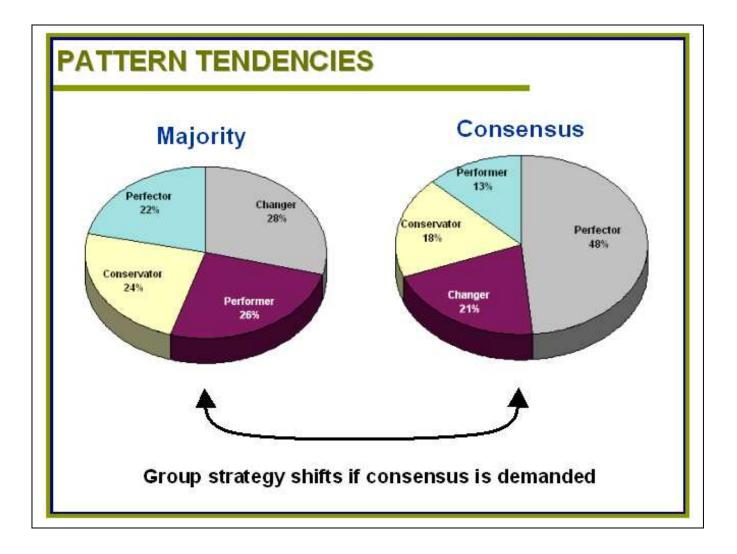
- STRATEGIC STYLE DISTRIBUTION OF TEAM MEMBERS
- ♦ MEASURED CATAGORICALLY (JUST DOMINANT STYLE)
- STRATEGIC STYLES ARE SHORT-RUN DECISION PREFERENCES
- SUMMARY OBSERVATION AT BOTTOM OF SLIDE



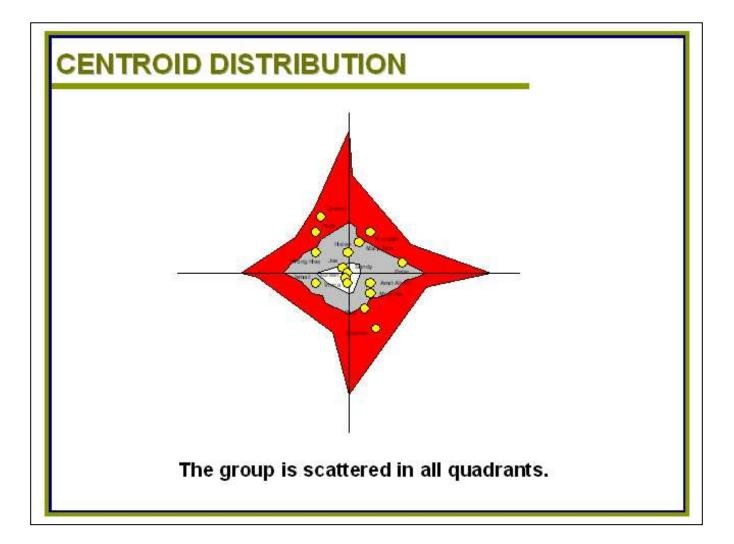
- ♦ STRATEGIC STYLE DISTRIBUTION OF TEAM MEMBERS
- ♦ MEASURED BY MEASURED STRENGTH (I.E., RATIO MEASURE)
- SUMMARY OBSERVATION AT BOTTOM OF SLIDE



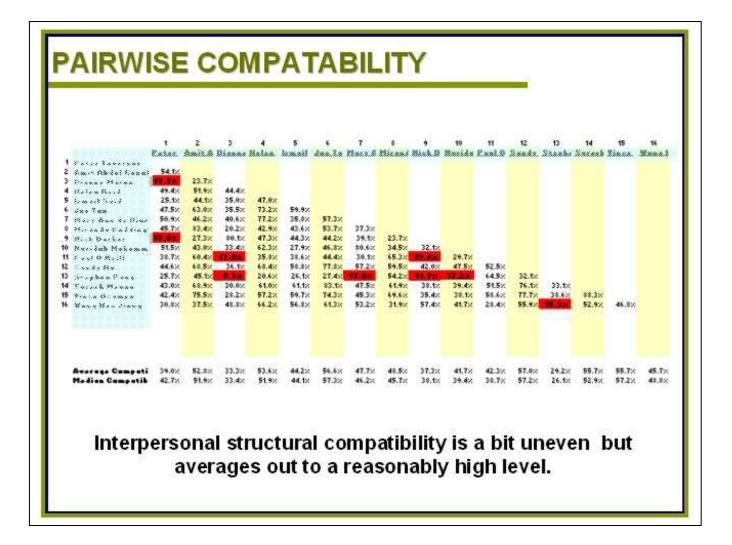
- GROUP PROFILE INCLUDING LEADER
- ♦ INDICATIVE OF EASE, SPEED AND DIRECTION OF AGREEMENT
- ♦ SUMMARY OBSERVATION AT BOTTOM OF SLIDE



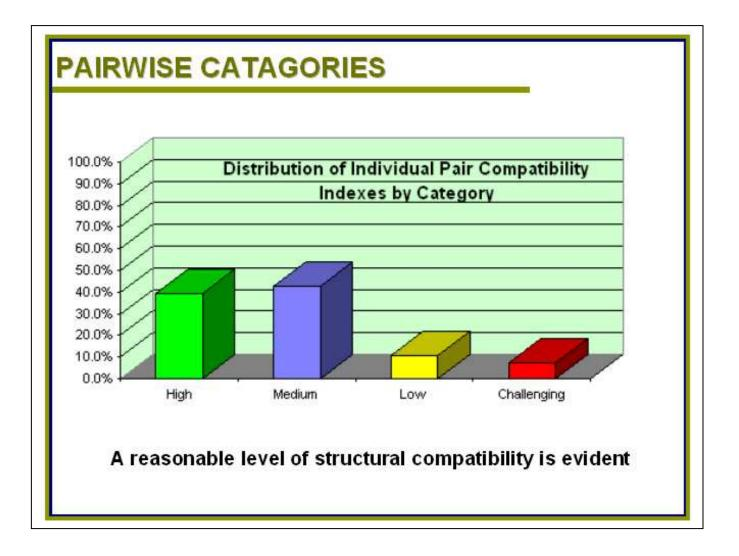
- ♦ PATTERNS ARE LONG-RUN DECISION TENDENCIES
- ♦ MAJORITY AND CONSENSUS DIFFERENCES HIGHLIGHTED
- ♦ SUMMARY OBSERVATION AT BOTTOM OF SLIDE



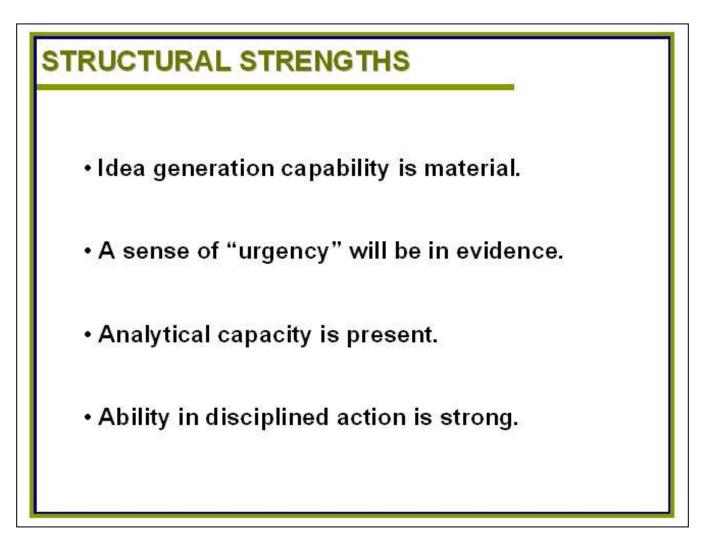
- ♦ CENTROIDS ARE CENTRAL TENDENCIES
- ♦ EACH GROUP MEMBER (INCLUDING LEADER) IDENTIFIED
- **+** FOCUS IS ON DISPERSION / CONCENTRATION
- ♦ SUMMARY OBSERVATION AT BOTTOM OF SLIDE



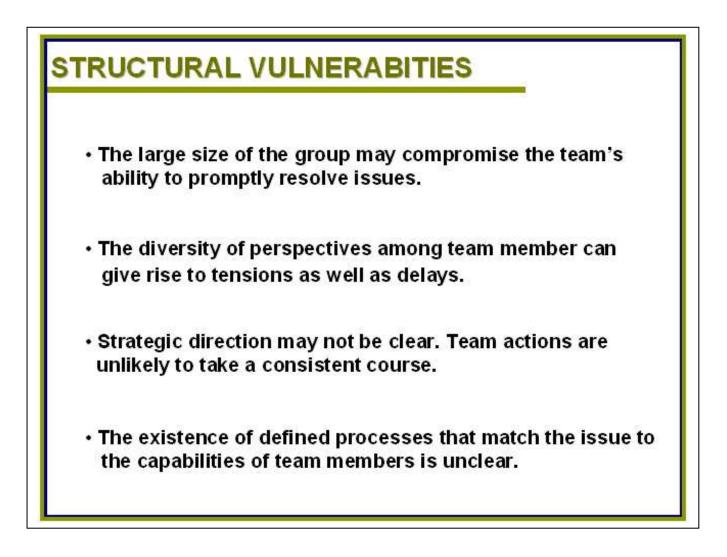
- MEASURES EACH TEAM MEMBERS STRUCTURAL COMPATIBILITY WITH EVERY OTHER TEAM MEMBER
- TEAM MEMBER NAMES OBSCURED INTENTIONALLY IN SAMPLE REPORT
- ♦ SUMMARY INTERPETATION ON BOTTOM OF SLIDE



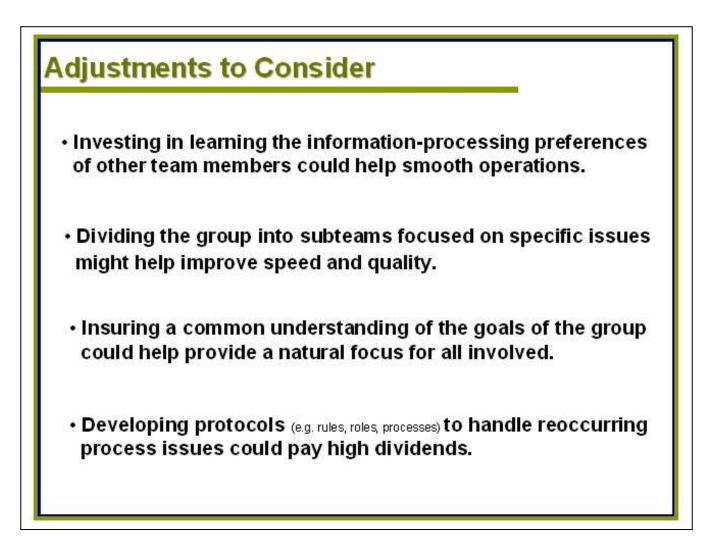
- INTERPERSONAL COMPATIBILITY STRENGTH OF EACH PAIR OF TEAM MEMBERS CATAGORIZED
- ♦ DISTRIBUTION SIGNALS TEAM CHARACTERISTICS
- ♦ SUMMARY OBSERVATION AT BOTTOM OF SLIDE



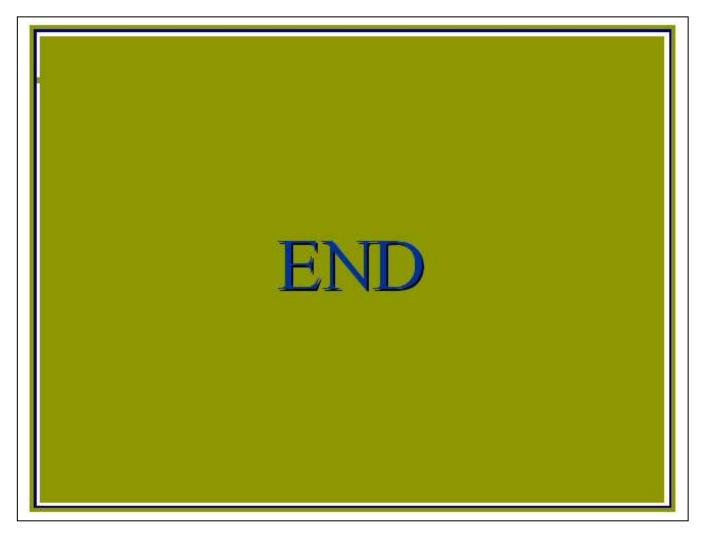
- OVERALL ASSESSMENT OF THE LIKELY STRENGTHS OF THIS SPECIFIC GROUP
- ENTIRELY ANALYTICAL. NO CONTACT TEAM MEMBERS OR CONSULTANT/FACILITATOR REQUIRED
- FOCUSED ON MAJOR ITEMS. NOT A COMPLETE LISTING



- OVERALL ASSESSMENT OF THE LIKELY EXPOSURES OF THIS SPECIFIC GROUP
- ENTIRELY ANALYTICAL. NO CONTACT TEAM MEMBERS OR CONSULTANT/FACILITATOR REQUIRED
- ♦ FOCUSED ON MAJOR ITEMS. NOT A COMPLETE LISTING



- OVERALL ASSESSMENT OF ACTIONS THAT THIS SPECIFIC GROUP MAY WANT TO UNDERTAKE
- ENTIRELY ANALYTICAL. NO CONTACT TEAM MEMBERS OR CONSULTANT/FACILITATOR REQUIRED
- FOCUSED ON MAJOR ITEMS. NOT A COMPLETE LISTING



CONSIDERATIONS

- THE EXECUTIVE PRESENTATION IS A SPECIAL STUDY. IT REQUIRES TIME TO ANALYZE AND PREPARE. IT IS NOT A FAST TURNAROUND ANALYSIS.
- THIS REPORT REQUIRES THAT ALL OF THE OTHER APPROPRIATE "I OPT" REPORTS BE RUN TO SUPPORT IT
- MANY OF THE SLIDES ARE TAKEN FROM THE STANDARD REPORTS
- THE POWERPOINT IS EDITABLE.